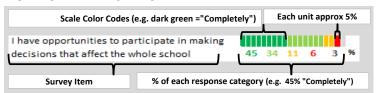
NORTH LAWNDALE - CHRISTIANA HS

MY VOICE, MY SCHOOL Parent/Guardian Survey 2017 Report

HOW TO READ THIS REPORT



MEASURE SCORES

- Scores are calculated by aggregating the response items in that measure, giving more weight to those reponse items that are harder to agree with.
- Because schools are compared to other schools in the district, performance may be labeled "weak" despite having a majority of positive responses to individual items.



0-19 VERY WEAK

RESPONSE RATE

My School's Response Rate 75%

- Results not reported for schools with a response rate less than 30%.
- Response rate estimated by dividing the school's April 2016 enrollment by total number of children parents report having at the school.

SURVEYED PARENT RACE WHITE BLACK HISPANIC ASIAN MULTIRACIAL OTHER/NOT SPECIFIED 7

SCHOOL RECOMMENDATION

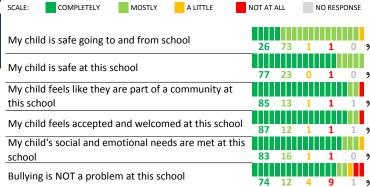
How likely are parents to recommend this school, on a scale of 1 to 10?

My School's Average Score

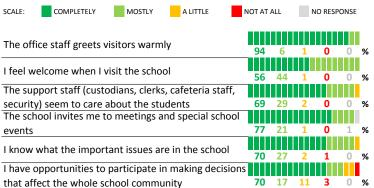
8.6

SCHOOL SAFETY

How much do you agree with the following statements about your child's school?



SCHOOL COMMUNITY My School's Score 88 VERY STRONG How much do you agree with the following statements about your child's school? SCALE: COMPLETELY MOSTLY A LITTLE NOT AT ALL NO RESPONSE





My School's Score 29 WEAK

How would you rate the quality of the following facilities at your school?

SCALE: EXCELLENT SATISFACTORY POOR DON'T KNOW/DNA NO RESPONSE

Vermole'ldla desensor						
Your child's classroom	9	85	0	6	1	- %
Access to technology						
Access to technology	14	84	0	1	1	%
Library						
Library	49	41	0	9	2	%
Gym						
	1	93	2	2	2	%
Food services/nutritious meals		Щ		ШШ		
	1	91	2	4	2	%
Overall cleanliness of the school		ЩЦ		ШШ		
	1	91	0	5	3	%

PARENT-TEACHER PARTNERSHIP

My School's Score	82	VERY STRONG			
low much do you garee with the following statements about your child's					

How much do you agree with the following statements about your child's **teacher**?

teacher?									
SCALE: COMPLETELY MOSTLY A LITTLE	COMPLETELY MOSTLY A LITTLE NOT AT ALL					NO RESPONSE			
The teacher(s) respects me									
	96	3	1	0	1	%			
The teacher(s) does his or her best to help my child									
learn	50	50	1	0	0	%			
The teacher(s) always has my child's best interest in									
mind	49	51	1	0	0	%			
I am comfortable sharing my concerns with this				Ш					
teacher(s)	66	33	1	0	0	%			
My shild can learn a lot from this too shor(s)									
My child can learn a lot from this teacher(s)			1	0	0	%			
My child will be more successful as an adult because						S			
of this teacher(s)	90	9	1	0	1	%			
The teacher(s) let me know what they are working						I			
on in class	38	59	2	0	0	% (
The teacher(s) contacts me personally to discuss my						_			
child (strengths, weaknesses)	74	25	1	0	0	%			
The teacher(s) provides suggestions for how to						_			
support my child in school	42	55	3	0	0	%			

ADDITIONAL ITEMS

How much do you agree with the following statements?

SCALE:	COMPLETELY	MOSTLY	A LITTLE	NOT AT	ALL	NO RES	SPONSE	
I'm happ	y with my child	's summer lea	arning		63	5 0	2	%
								/0
I feel like	e grading praction	ces in this sch	ool are fair	25	69	5 1	1	%
The children at this school respect the school staff 35 63 1 0 2						2	%	
shool ID	400059	Notwor	k - Charter					

